Webelos Extreme Scouting Trek W.E.S.T.



2019 Program Guide



Webelos Extreme Scouting Trek Program Guide 2019

Table of Contents

Welcome from the Camp Director	3
Welcome from the Program Director	4
Additional Camping Department Contacts:	4
Welcome to Peaceful Valley Scout Ranch!	5
Campsites and Equipment at Camp Dietler	6
Equipment Provided by Camp	6
Food and Cooking at Camp Dietler	7
Lost and Found	7
Guiding Principles of the Denver Area Council	8
Driving Directions to Peaceful Valley	9
Forms Needed for Camp	9
In An Emergency	10
Check-In at Camp Dietler	11
Check-Out at Camp Dietler	11
Youth Protection Policy Information	12
Ranch and Denver Area Council Policies	13
What to Bring to Camp	15
Schedule Overview	16
Program Adventures	17



Welcome from the Camp Director

On behalf of the entire Dietler Camp Staff, I would like to thank you and your unit for choosing to attend the Webelos Extreme Scouting Trek (W.E.S.T) at Camp Dietler for the 2019 summer season. Patrol camping at Camp Dietler is one of the signature components of the Denver Area Council's camping program, and we are incredibly excited that you and your Webelos will be a part of that ongoing tradition.

This short guide outlines what Camp Dietler has to offer, and what you and your Webelos can expect to get out of your time here. Please note, however, that this guide focuses only on Dietler-specific items; such as facilities, activities, and other programs. For topics applicable to all of Peaceful Valley Scout Ranch—including ranchwide policies—you will need to also consult the "PV and TH Leader's Guide" which can be found online at www.DenverBoyScouts.org/Camps. Across these two documents, you will find everything you need to know in order to be fully prepared for your 2019 Summer Camp experience.

For those of you who are new to Camp Dietler, we hope that we can provide you with a unique and exciting summer camp experience that you and your Webelos will remember for years to come. For those of you who have been to Dietler in the past, we're glad to have you back, and hope to provide an even better experience than in previous years!

For the 2019 summer camp season, we have many new and exciting upgrades to our camp programs. We've added new Webelos activities and improved existing ones, all while offering an incredible patrol-based camping experience. We have expanded upon the great success of the Webelos Extreme Scouting Trek (W.E.S.T.) program. Because of its growth and popularity, we will be offering Webelos camping opportunities at the same time as Scouts BSA camping. This gives Webelos the opportunity to experience Scouts BSA camping; and gives older Scouts the chance to share their experiences with others. Though Webelos and Scouts BSA program activities will remain separate, we look forward to seeing Scouts of all ages taking part in the unique Camp Dietler experience.

Once again, thank you for your interest in Camp Dietler. We hope that you and your Webelos are as excited as we are for the greatest season of Summer Camp ever. We will be in contact with you as the Summer Camp season approaches. If you have any questions, comments, or concerns of any kind, please do not hesitate to get in touch with us. We are happy to answer any and all questions!



Yours in Scouting,
Jacob Morris
Camp Director
Jacob.Morris@Scouting.org





Welcome from the Program Director

Telegram	Χ
Day Letter	
Night Message	
Night Letter	

TELEGRAM

CORRESPONDENCE COPY

Party Sending
Time Filed
A. M. P. M.

Date March 2019

To WEST Participant

St. and No.

State

Place Dear Friend,

I need your help! I have spent many years wandering these woods, and there have been some strange occurrences recently. Rumors of a tall, hairy beast wandering around have surfaced. Though I have not seen this creature, evidence of its existence is leaving more questions to be asked than answered. This is where you come in. I am inviting you to join the Georgetown Division of the Dietler Rangers to help us prove (or disprove) the existence of this creature! Your scouting skills have gotten you this far, and that makes you the perfect candidate for joining this elite team as we search for the infamous Bigfoot!

Hope to see you there, future Ranger!
Yours Truly,
Ranger Chais, Chief of the Georgetown Division
Send Question telegrams to Chais.Matekovic@Scouting.org
Above Message was sent prepaid.

Additional Camping Department Contacts:

Camp Dietler:

Peaceful Valley Office: 303-648-3023 (June and July only)
Peaceful.Valley@Scouting.org
22799 N. Elbert Rd
P.O. Box 97
Elbert, CO 80106

Registration:

Camping Registrar
MaryAnn Romero
Maryann.Romero@Scouting.org
720-266-2111



Peaceful Valley Scout Ranch:

Ranch Director
Will Corcoran
Will.Corcoran@Scouting.org
720-266-2178



Camping Department Support:

Camping Specialist
John Braselton
John.Braselton@Scouting.org
720-266-2128





Welcome to Peaceful Valley Scout Ranch!

Peaceful Valley Scout Ranch is located in central Colorado, 65 miles southeast of Denver, a few miles south of the town of Elbert. The Ranch consists of 3,316 acres of mountain park terrain, 7,000 feet in elevation, along the Palmer Divide in the Black Forest. Peaceful Valley also functions as a working ranch throughout the year, with over 1,000 acres devoted to farming and grazing. There are four different Scout camps located on Peaceful Valley: Magness Adventure Camp, Webelos Extreme Scouting Trek (W.E.S.T.), Camp Cris Dobbins, and Camp Dietler.



Camp Dietler

Camp Dietler has six unique campsites which are divided into three different Mining Districts. The Georgetown campsites, Independence and Summitville are reserved for the W.E.S.T. program (Webelos Extreme Scouting Trek) and are generally unavailable for Scouts BSA Troops.

Georgetown Mining District:

Summitville (30)

Independence (40)

The camp is centered around the Commissary or the "Comm" as known by many. The Commissary is the heart and soul of Camp Dietler. For both Scouts and leaders, this building is the central hub from which the rest of camp relies on. The Commissary is also the home of the Ship Rock Mercantile, where Scouts and adults can purchase merit badge kits, souvenirs, snacks, and more. We suggest bringing \$50-\$100 per Scout to spend on snacks, class fees and souvenirs. Finally, the Commissary is home to Camp Dietler's main office; where you can meet with members of the Dietler Staff to address any questions or concerns. Adult leaders will be able to leave items such as cell phones to be charged. This is also where merit badge records including mid-week progress reports will be made available. The Health Yurt is also steps away from the Commissary for those that need it.



Your unit will be assigned a campsite based on a number of factors, including size of unit, registration priority, and time of registration. Camp Dietler has a limited number of campsites, so most will be shared among multiple units each week. Please note that while every effort will be made to place you in your desired campsite, this is not always possible. At check-in, you will receive your finalized campsite assignment.

*The Camp Director reserves the right to move units to different campsites based upon the needs of the camp.





Campsites and Equipment at Camp Dietler Campsite Facilities

Each campsite is equipped with latrine that has hot showers, a sink with running water and vault latrines. Units are responsible for the cleanliness of the campsite and latrine (remember, a Scout is clean) so we provide cleaning supplies in the latrine. Each unit is responsible for establishing a shower schedule following Youth Protection guidelines. A sample shower scheduling chart is included in this guide for your use.


Each campsite also includes picnic tables, a dining fly and patrol boxes for cooking. Campsites have ample amounts of level ground to pitch tents. Please make sure you follow Leave No Trace principals when setting up the campsite.

Equipment Provided by Camp

- Dining Fly (1 per patrol)
- Propane tank and tree (1 per patrol)
- Propane Stoves (2 per patrol)
- Cooking table (1 per patrol)
- Patrol Box contains utensils, pots, pitchers, griddle, and other cooking gear
- Patrol Supplies paper towels, cooking oil, dish soap, matches, trash bags, aluminum foil, nonstick spray, scouring pads, etc.
- Food staples/condiments Bread, Peanut Butter, Jelly, Salt & Pepper, Mustard, Ketchup, etc. Dutch ovens* (Subject to current fire ban status)
- Hot pads (1 set per patrol)
- Staple Bucket and Frame for food pickup (1 per patrol)
- Trash Can (1 per patrol)
- Propane Lantern (1 per patrol)

Optional Equipment Available to Check Out

Camp Dietler has additional equipment that can be checked out for use by units. This equipment is available to check out from the Commissary. Most items are available at no charge, though applicable damage/replacement fees may apply. Items that are available for checkout include: Tarps, Backpacks, etc. Dome tents are available to rent at a rate of \$15/tent. Each tent can fit two participants. **To reserve equipment, please email the Camp Director, Jacob Morris at Jacob.Morris@Scouting.org**



Leader's Guide

Have you read the Peaceful Valley and Tahosa High Adventure Base Leader's Guide? It contains helpful information about registration and policies. Most information for Webelos Extreme Scouting Trek can be found in this Program Guide, but it is helpful to review the Leader's Guide prior to camp. The Leader's Guide can be found at www.DenverBoyScouts.org/Camps

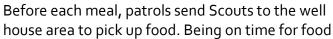




Food and Cooking at Camp Dietler

Patrol Cooking

One of the key components of Dietler's dedication to teaching the patrol method is for Scouts to work together to cook their own meals. A few meals are prepared by the Dietler Camp Staff, but Scouts are responsible for preparing and cooking the majority of their own meals. Cooking is a major teambuilding opportunity, as well as an important life skill; the Dietler Staff is dedicated to supervising and guiding Scouts to create meals that are absolutely delicious!





pickup is critical in order to avoid delays in preparing meals. Scouts back in camp can work on preliminary kitchen set up while this is happening. Members of the Dietler Staff will be eating with patrols for the majority meals, so Scouts will have full staff supervision. Each Scout will have the opportunity to be the "leader of the meal". Camp staff are there to help supervise and guide this process. Adults are encouraged to provide guidance, but not take control of the meal.

Adults staying at camp are encouraged to eat with the patrols, and fully experience the food prepared by their Scouts. Some units choose to "rotate" their adults through patrols, so that everyone gets a chance to try each patrol's cooking.

Mess kits are not provided by Camp Dietler for any meal. It is the responsibility of the Scout or adult to have their own eating gear for all meals, including those prepared by staff.

Stay Hydrated at Camp!

Participation at Camp Dietler involves a lot of walking, and the summers in Colorado can get hot! Keeping hydrated is 100% critical to ensure that you will have a good time. Please start the hydration process at home! Drink adequate water for at least 2 days before your camp session! This will make it much easier to stay hydrated when you get here and minimize the terrible symptoms of dehydration and altitude sickness.

Lost and Found

The lost and found is at the Commissary. If you find anything, please turn it in at the Commissary or give it to a staff member. Remember to check the Lost and Found before you leave camp! Any items remaining after September 1, 2019 will be donated.

Trash

Please bring your campsite trash to the Commissary by 10 pm daily. Please do not leave trash in your campsite overnight.





Guiding Principles of the Denver Area Council

Boy Scouts of America Mission Statement

The mission of the Boy Scouts of America is to prepare young people to make ethical and moral choices over their lifetime by instilling in them the values of the Scout Oath and Scout Law.

Boy Scouts of America Vision Statement

The Boy Scouts of America will prepare every eligible youth in America to become a responsible, participating citizen and leader who is guided by the Scout Oath and Law.

Denver Area Council Camping Mission Statement

The mission of the Denver Area Council summer camping program is to provide each Scout with a memorable and challenging outdoor experience. DAC camps enriches the fundamentals of Scouting through unique opportunities for leadership and educational growth.

Cub Scouting Purposes

Character Development, Spiritual Growth, Good Citizenship, Sportsmanship and Fitness, Family Understanding, Respectful Relationships, Personal Achievement, Friendly Service, Fun and Adventure, Preparation for Scouts BSA.

The Scout Oath & Law

These principles have served Scouting well for over 100 years. They are the basis for everything we do at camp, and we ask that you help your Scouts and leaders use these as a guide in camp.

Scout Oath

On my honor I will do my best to do my duty to God and my country and to obey the Scout Law; to help other people at all times; to keep myself physically strong, mentally awake, and morally straight.

Scout Law

A Scout is: Trustworthy, Loyal, Helpful, Friendly, Courteous, Kind, Obedient, Cheerful, Thrifty, Brave, Clean and Reverent

Scouting 10 Essentials

First Aid Kit – Extra Clothing – Rain Gear – Water – Flashlight – Trail Food – Sun Protection – Map & Compass – Pocket Knife*

*At Unit Leader Discretion



All Scouts and leaders attending Denver Area Council camps need to be prepared! Scouts and leaders must bring a daypack that is large enough to carry the "10 Essentials" while in camp. The "10 Essentials" should be carried at all times since you never know when the weather may change or an emergency will occur. If an emergency occurs at one of our camps (Lockout, Lockdown, Evacuate Area or Shelter) your day pack will most likely be the only thing you have or can bring. For this, all Scouts and leaders will be required to have their "10 Essentials" with them at all times. In addition, adult leaders should also have in their daypack; their wallet, identification, cell phone/charger, car keys, and their personal medications. The Unit leader should also include a unit roster in their daypack. It is the responsibility of the unit's adult leaders to ensure that everyone in their unit have the necessary equipment with them.





Driving Directions to Peaceful Valley

Peaceful Valley Scout Ranch

From Denver, take I-25 south to Exit 184 onto Founders Parkway near Castle Rock. Turn left at stop sign to Founders Parkway. Take Founders Parkway to traffic light (Highway 86 intersection). Turn left at stop light onto Highway 86 and follow Highway 86 through Franktown and traffic signal at Parker Road. Continue on Highway 86 through Elizabeth until you come to Elbert Highway on your right (just before the town of Kiowa). Turn on Elbert Highway and continue through the town of Elbert. Turn left (east) into Peaceful Valley Scout Ranch at the second entrance for Camp Cris Dobbins and Camp Dietler. Turn right (west) at the second entrance for Magness Adventure Camp. The address is 22799 North Elbert Road, Box 97, Elbert, Colorado 80106.



Forms Needed for Camp Youth:

- BSA Medical Form Parts A & B
- Colorado Addendum: Immunizations
- Colorado Addendum: Additional Information (NEW in 2019, to be released early 2019).
- Colorado Addendum: Contract to Carry (if applicable)
- Special Diet Request Form if Applicable (Submitted 3 weeks in advance to Kandle Dining)

Adults:

- BSA Medical Form Parts A & B
- Special Diet Request Form if Applicable (Submitted 3 weeks in advance to Kandle Dining)
- Youth Protection Verification (certificate printed from my.scouting.org)

All forms can be found online at www.DenverBoyScouts.org/Camps





IN AN EMERGENCY WHEN YOU HEAR IT. DO IT.



LOCKOUT! SECURE THE PERIMETER!

RADIO/STAFF ANNOUNCEMENT ONLY. NO SIREN.

- Hikes/Cycling return to main camp area.
- Do not travel between camps.
- Nobody can leave the property.
- Property gates are locked.
- Business as usual.



LOCKDOWN! RUN! HIDE! FIGHT!

SHORT WAVY SIREN. (Flat "Evacuate Area" siren for all clear, assemble)

- If possible, attempt to move away from threat by running into woods with a buddy or small groups.
- If running is not possible, find a place to hide. Lock doors, turn off lights, stay silent and out of sight.
- As a <u>last resort</u> and only if your <u>life is in danger</u>, do what you can to protect yourself.



EVACUATE AREA! REPORT TO ASSEMBLY POINT!

FLAT LONG SIREN.

- Gather nearest personal belongings.
- Report to the Commissary. If unavailable, secondary location: Lower Parking Lot
- STAY OFF THE ROADS. USE TRAILS.
- Group with unit.
- Remain silent and follow directions.
- UNIT LEADER take roll of unit, report using card system.



TORNADO



- Report to The Commissary if possible. Use trails. **STAY OFF ROADS.**
- Group with troop, await further instructions.
- **IF CANNOT MAKE IT TO SHELTER:** Lie flat in a ditch or depression. Report to The Commissary when it is safe to do so.

HEAVY RAIN/HAIL – RADIO/STAFF ANNOUNCEMENT – No Siren.

- Take shelter in nearest building or tents. Stay inside, or undercover.
- Do not walk in open areas.

LIGHTNING/THUNDER STORM - RADIO/STAFF ANNOUNCEMENT - No Siren.

- Take shelter in nearest building. Stay inside, or undercover.
- Do not walk in open areas –return to main camp area.
- Stay away of pool and lakes.





☐ Swim Check roster if done prior to camp

☐ Medical forms and addendums for youth

Check-In at Camp Dietler

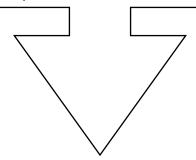
Check-in begins at 1:00pm in the WEST parking Lot. Enter through the main gate (southeast) and follow the signs. If you arrive earlier, please wait in the parking lot, check in will not begin until 1:00 pm.

As you check-in your Scouts will meet with Dietler staff and be assigned into patrols. The Unit or group leader will meet with Camp Management to review paperwork, settle any owed balances, and verify merit badge registration. Items needed for this if NOT already turned in at 11-day meeting:

Unit roster with youth and adults

YPT Verification for adults

☐ Adult Leader Reference Forms and Youth Protection Training Verification



Scouts will hike to the campsite. One vehicle and trailer may bring gear to the campsite. All other gear must be carried. Only the trailer may stay in the campsite, and all vehicles must return to the parking lot.



Scouts and adults will set up their campsite. A brief tour of the camp and an orientation will be provided.

Units that need to complete swim checks will head over to the pool if needed.

Check-Out at Camp Dietler

The check-out process begins on the last afternoon; the Camp Director and Program Director will have the checkout paperwork compiled by the last morning. On the last morning, the Patrol Hosts will be in your campsite to help organize the first part of camp breakdown. They will guide the Scouts in cleaning and taking down cooking areas and other patrol site equipment. The Patrol Hosts will assist with the final parts of campsite breakdown, including tearing down all tents and leading trash sweeps of the area. Before leaving camp, one adult will check out at the Commissary and collect patches for the unit.

Additionally, adult leaders and Scouts will have the opportunity to fill out a camp evaluation. Please complete this so that we can continue to improve the Camp Dietler experience.





Youth Protection Policy Information



It is required that all adults attending camp have taken the Youth Protection Training.

Colorado Law and BSA policy mandates that camp staff, adult volunteers and all other members of the Boy Scouts of America are mandatory reporters of suspected child abuse and neglect. Abuse can include adult on youth and youth on youth contact.

While we do not wish or anticipate any abuse to occur at camp, in rare instances it happens. Please follow the guidelines below.

If you suspect child abuse or neglect at summer camp:

You are a mandated reporter as a member of the Boy Scouts of America. You must take the following steps. You may not designate someone else to do this for you. Child abuse or neglect suspicions can be from home (and noticed while at camp) or can occur at camp from adult on youth or youth on youth scenarios.

- 1. Ensure that everyone is safe before doing anything.
- 2. **Notify the Camp Director and/or Ranch Superintendent immediately.** They can assist you in this process, but you must still make the report.
- 3. Notify the local Law Enforcement Agency

Peaceful Valley: Elbert County Sheriff's Office 303-621-2027 or 911

- 4. Notify the Colorado Department of Human Services. 844-CO-4-KIDS
- 5. Notify the Boy Scouts of America. SCOUTS FIRST Helpline 844-726-8871

The Denver Area Council, Boy Scouts of America operates summer camping programs that are licensed by the Colorado Department of Human Services. The license indicates that the program has met the required standards for the operation of a child care facility. The current license and most recent inspection is available for review in the camp office at both Camp Tahosa, Peaceful Valley Scout Ranch and the Council Service Center.

Additionally, if you would like to file a complaint about Peaceful Valley Scout Ranch (License #47810) as it relates to Colorado Child Care Facility regulations, please contact the Colorado Department of Human Services, Office of Early Childhood at 303-866-4511.

We all play a role in preventing child abuse and neglect.

















1-844-CO-4-KIDS





Ranch and Denver Area Council Policies

Participant Requirements: All Scouts, leaders and adult volunteers need to be registered with the Boy Scouts of America. This membership could be through a Scouts, BSA Troop, Venturing Crew, district or council level position.

Uniforms: Campers are requested to wear full Field Uniforms to evening flags and dinner. Activity Uniforms or Scout-appropriate clothing is appropriate for breakfast and day time activities.

Registered Adults: Following the policy from the Boy Scouts of America: All adults (including parents) visiting camp must be registered members of the Boy Scouts of America. This includes visitors staying overnight.

Damage to Camp Equipment and Facilities: Each unit is responsible for taking care of camp equipment assigned to them and leaving the campsite better than found. The unit is responsible for all costs for repairs or replacement of damaged equipment. You and your campsite host will jointly inspect all equipment when you arrive and when you leave. Vandalism is a criminal offense and a fine will be assessed. Charges will be based on the repair or replacement costs estimated by the Camp Ranger.



Adult Leadership: Please help us ensure all youth are supervised. All parents must be with their child(ren) at all times and actively supervising them per the State of Colorado Child Care regulations.

Youth Protection Training: All adult participants, including parents, are required to be current in Youth Protection Training. **Please bring a valid Youth Protection Training certificate to check-in.** You can complete Youth Protection Training online through the Online Learning Center at my.scouting.org.

Anti-Harassment Policy: Denver Area Council Camps enforces a zero-tolerance policy. Denver Area Council and Boy Scouts of America prohibit language or behavior that belittles or puts down any person. This policy includes: unwelcome sexual advances, racial slurs, chastisement for religious or other beliefs, and any derogatory actions or comments. Any form of hazing, initiations, ridicule, or inappropriate teasing is prohibited. The consequence for any of these actions will result in but are not limited to immediate removal from camp property and involvement of local law enforcement.

Sleeping arrangements: A parent may share a tent with his/her son or daughter, but not with other youth. All youth must have at least one tent mate per state law and Youth Protection guidelines.



Showers: All youth and adults must shower separately. Males and Females must shower separately. Separate shower schedules should be established for the campsite or the shower facility. Schedules must be posted outside of the showers.

Language: Verbal abuse, discriminatory or derogatory remarks, belittling, extreme sarcasm, and off-color conversation or jokes are not tolerated, from youth or adults.





Webelos Extreme Scouting Trek Program Guide 2019

Discrimination: Facilities owned and operated by the Denver Area Council, BSA, are equal opportunity facilities that do not discriminate on basis of age, sex, color, race, creed, sexual orientation, gender identity or expression, disability, national origin or religion. All participants shall observe this code while on property.

Leader Conduct: Scouters should avoid unnecessary or inappropriate physical contact with Scouts. Two-deep leadership is required. If you feel a one-on-one meeting is needed, please hold it in a public setting. All leaders must be aware and follow the Youth Protection Guidelines.

Discipline and Treatment: Corporal punishment or intimidation tactics are strictly prohibited. Campers will not be handled roughly, struck, or shaken. Separation will be brief and appropriate to the age and circumstance, and in a safe and comfortable place within hearing distance of an adult. You may not deny a camper a meal as a form of punishment.

Abuse Reporting: Colorado law requires all Scouts and Scouters to report any good faith suspicion of child abuse or neglect. Inform the Camp Director and/or Camp Ranger/Superintendent immediately. They will proceed in accordance with legal requirements and BSA policies and assist you in reporting to proper authorities.



Tobacco: Denver Area Council camps are a tobacco free environment. Scouters are prohibited from smoking, using smokeless tobacco, or e-cigarette devices in the presence of Scouts and on camp property. If you do use tobacco you must go off property. Youth under 18 years of age may not use tobacco products at any time.

Do Not Bring to Camp: Please do not bring firearms, ammunition, archery equipment, alcoholic beverages, illegal drugs, marijuana or marijuana products, animals/pets and fireworks. Additionally, do not bring expensive items that may be damaged due to the nature of summer camp.

Removal from Camp: Denver Area Council reserves the right to remove any person from BSA property for violation of camp rules, DAC policies, BSA policies or local, state and federal laws. In some cases, local law enforcement may be contacted. All decisions are final and no refunds will be granted.

Safety and Security: It is important that all campers familiarize themselves with the emergency procedures for Peaceful Valley Scout Ranch. An emergency can occur at any time without notice. All campers (youth and adults) must wear a wristband issued to them at camp. Please report those without wristbands and staff without ID badges to the Camp Director immediately. Property gates are secured at night between midnight and 5 am. Nobody can leave or enter the camp during this time. While unlikely, the Denver Area Council management reserves the right to enter personal tents, vehicles, or additional belongings to ensure safety and security and State of Colorado Child Care Regulations. Additionally, the Denver Area Council management reserves the right to search any personal belongings that are brought on to DAC property to help ensure safety and security and State of Colorado Child Care Regulations.





What to Bring to Camp

- BSA Medical Form and Colorado Addendums
- Medications in original container
- Sleeping pad/cot/mattress
- Pillow
- Warm sleeping bag
- Tent
- Webelos or AOL Handbook
- Clothing
 - o 2-3 t-shirts
 - o 1 long sleeve shirt
 - Webelos Uniform
 - Fleece/Sweater
 - Outer jacket
 - o 1 pair long pants
 - o 2-3 pairs of shorts
 - o 5 pairs of underwear and socks
 - Sleepwear
 - Long underwear and stocking cap if you get cold easily

- Swimsuit and swim goggles
- Towel
- o Hat
- Belt
- Hiking boots (broken in before camp)
- Sneakers
- Day pack
- 10 essentials
- Water bottle
- Mess kit (cup, bowl, plate, spoon, fork, knife)
- Headlight/flashlight
- Pocketknife (with whittling chit)
- Insect repellant with your name on it
- Sunscreen with your name on it
- Notebook pens/pencils
- Toiletry kit (toothbrush, toothpaste, comb, shampoo, soap, lip balm, deodorant)
- \$50-\$100 for trading post

Recommended Group Equipment:

- Camp Chairs
- Extra tarps
- Lock box for valuables and money
- "Talkabout" radios for adults

What to Leave at Home

- Firearms, BB guns, ammunition, Archery equipment, and Sheath Knives
- Valuables or Irreplaceable Items
- Electronic Games or Personal Music Players (IPODs, Gameboys, CD Players, etc.)
- Items (including clothing) with inappropriate slogans or logos. (The camp reserves the right to define what is "inappropriate".)
- Pets
- Any Tobacco Products (and any Vaping products)
- Alcoholic beverages, Illegal drugs, and Fireworks
- Excessive amounts of candy and sugar
- Self-contained stoves and lanterns (No Open Flames!)





Schedule Overview

Times	Day 1	Day 2	Day 3	Day 4
7:00 AM	Food F		Pick-Up	Reveille
7:15 AM		Breakfast		Breakfast
8:30 AM		Flag Ceremony		
9:00 AM	Camp Closed	Adventure 1	Adventure 5	Check-Out
10:15 AM		Adventure 2	Adventure 6	
11:30 AM		Food P	Pick-Up	
11:45 AM		Lunch		
1:00 PM	Check-In	Free Time		
2:30 PM	Camp Set-Up	Adventure 3	Adventure 7	Camp Closed Thank you for joining us, and good
3:45 PM		Adventure 4	Adventure 8	luck on your Scouting journey!
4:00 PM	Patrol Meetings		-	
5:00 PM	Flag Ceremony			
5:15 PM	Food Pick-Up Depart for Adventure			
5:30 PM	Dinner		Operation: Bigfoot (Includes Dinner	
6:45 PM	Ice Cream Social		and Evening Activities including s'mores!)	
8:00 PM	Campfire	Evening Activity		
9:30 PM		Lights Out		

^{*}Schedule is subject to change





Program Adventures

Adventure Valley

• Explore one of the hallmarks of Camp Dietler: Adventure Valley. AV is chock-full of exciting teambuilding activities like rope walks, puzzles, games, and more!

Archery

• Test your archery skills at Camp Dietler's field archery range! Take aim at increasingly difficult targets and experience our elevated shooting gallery.

BB Gun Shooting

• Take aim and practice your marksmanship at our brand-new BB gun gallery.

Canoeing

• Explore Silver Lake in a canoe! Boating is a special summer pastime, and Webelos will learn about Scouts BSA Safety Afloat guidelines and proper boating technique.

Dessert Cook-Off

• Which patrol can make the tastiest dessert with only a few, preselected ingredients? Put your chef hat on, because this is a Chopped-style battle of wits, skill, and presentation.

Metalworking

Camp Dietler is unique among summer camps in Colorado, as it features a working forge with a
dedicated staff ready to teach you the fundamentals of metalworking!

Pioneering

• Webelos will learn knots and lashings to create structures. Need a flagpole for your patrol flag? Need a tripod to suspend a weather rock? No worries, for the Webelos will be log and rope engineers in no time.

Rappelling

Webelos will learn about safe climbing and take the ultimate plunge into Dietler's crevices! Millenia of
erosion have created this unique landmark that is perfect for rappelling. Do you have what it takes to
go over the edge?

Wilderness Survival

 A favorite merit badge for many Scouts, Webelos will learn about basic survival skills including water purification and navigation. Scouts will also have the opportunity to construct shelters with whatever they can find in the forest.

The order in which these activities are completed throughout the session will be determined by Scouts and leaders' preferences, but many are contingent upon the weather. We strive to make sure that Scouts experience all that Camp Dietler has to offer, but safety will always be front-of-mind and we cannot quarantee that all of the above activities will be available.







Evening Programs:

Day 1- Bigfoot Briefing Campfire	Welcome to the Georgetown Division of the Dietler Rangers! We are so happy you came to join us in the search for Bigfoot. After you've worked with your patrols and enjoyed a delicious dinner, we will head to a remote location to update you on all the clues we've gathered, rumors we've heard, and strategies as we prepare to search!
Day 2- 'Squatching Skills	Tonight we will cover various requirements for 'Squatching skills, various requirements for Webelos & Arrow of Light pins, as you search for clues around camp with your patrols!
Day 3- Field Operation: Bigfoot	Bigfoot has been spotted east of Georgetown, in a place called Cortlandt City. Late last night a stockpile of marshmallows, graham crackers, and chocolate were found in a cave by campers just on the outskirts of town. Before the curious campers could venture in any further, they were chased off by a large beast! It will be a great time to test our s'mores theory. Hopefully the smell of toasted marshmallows and melting chocolate will be enough to lure Bigfoot into town! We will have to endure the unfortunate task of eating them as we do NOT want to attract bears. While we wait for Bigfoot to visit, there are plenty of great things to do in town. You can get Root Beer from the Saloon, compete against staff, and much more!



